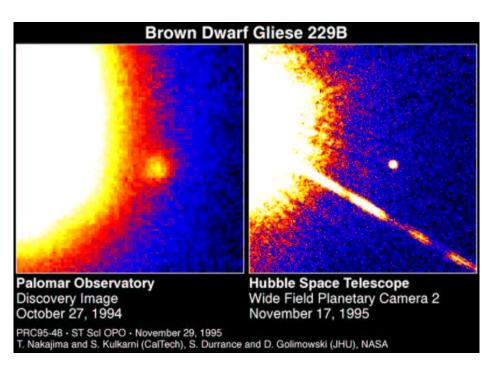
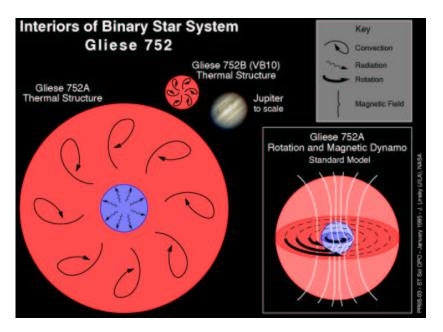
# APPENDICES (Supplementary Material)

- A. Brown Dwarfs
- **B.** Planets
- C. The CNO Tri-Cycle
- D. The Structure of the Sun and the Solar Neutrino Problem
- E. Star Formation
- F. The Rings around SN 1987A
- G. Gamma-Ray Bursts
- H. Elliptical Orbits

# A. Brown Dwarfs (Supplementary)

- star-like bodies with masses too low to create the central temperature required to ignite fusion reactions (i.e.  $M \leq 0.08 \, M_{\odot}$  from theory).
- $\bullet$  reach maximum temperature by gravitational contraction and then cool steadily becoming undetectable, with surface temperature less than 1000 K, after a few billion years (stars with  $T_{eff} < 2000$  and  $L \lesssim 5 \times 10^{-4} \, L_{\odot}$  mainly emit in the infrared).
- Brown dwarfs are prime dark matter candidates (only detectable in the solar neighborhood)
- Recent developments leading to successful searches:
  - (i) Larger optical and IR detectors (CCDs) with large telescopes (8-10 m) (e.g. nearby, young clusters)
  - (ii) All-sky IR surveys.
  - (iii) Development of powerful IR spectrographs.
- Spectral signatures of Brown Dwarfs:
  - (i) Strong Li lines Brown Dwarfs retain original Li for ever.
  - (ii) Methane bands c.f. Jupiter dominant when  $T_{\rm eff} < 1500~{
    m K}.$
  - (iii) L stars bands of FeH, CrH appear instead of TiO, VO  $(M\ stars)$ ; also prominent lines of Cs I, Rb I related to dust formation at  $T_{\rm eff} < 2000\ K$ .
- Missing Mass: Detections so far indicate that Brown Dwarfs are not sufficiently abundant to account significantly for the missing mass.

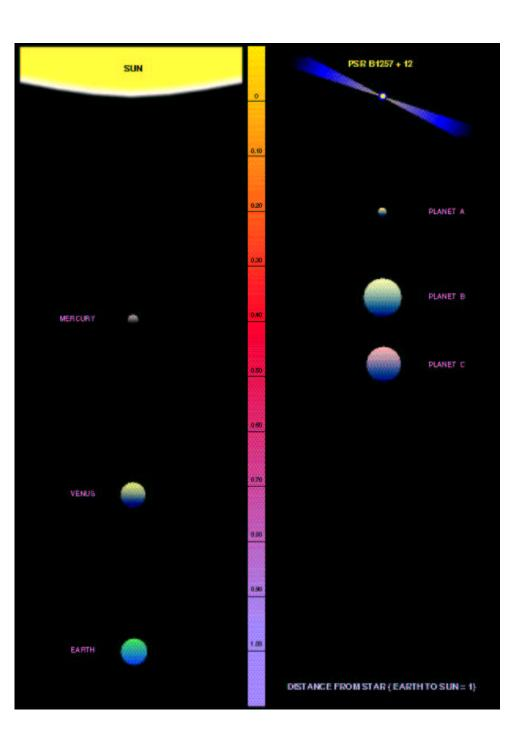


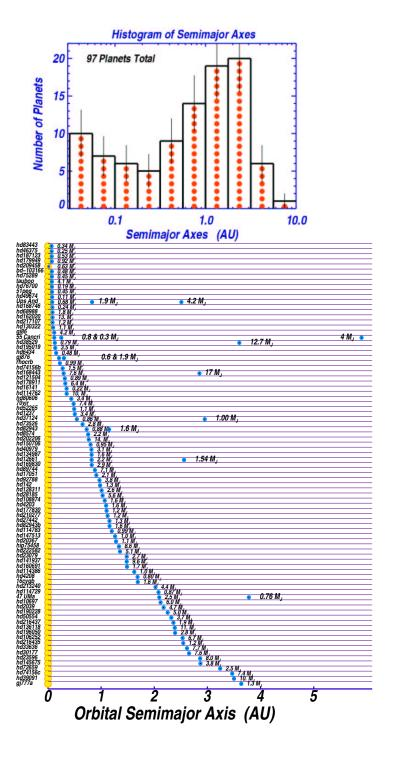


# B. Extrasolar Planets (Supplementary)

(http://ast.star.rl.ac.uk/darwin/links.html#exoplanets)

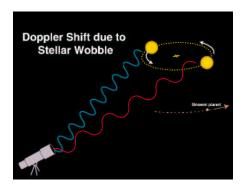
- large numbers of planets have been discovered in the last decade
- first planetary system detected outside the solar system was around a *millisecond pulsar*, *PSR 1257+12*, a rapidly rotating neutron star, spinning with a period of 6.2 msec (Wolszczan 1992)
  - $ho ~3~ ext{planets with masses} > 0.015 \, ext{M}_{\oplus}, ~(25 \, ext{d}), > 3.4 \, ext{M}_{\oplus} \ (66 \, ext{d}), > 2.8 \, ext{M}_{\oplus} ~(98 \, ext{d})$
  - b detection possible because of extreme timing precision of pulsar (measure effects of tiny reflex motion of pulsar caused by planets)
  - ▶ planets almost certainly formed after the supernova that formed the neutron star, out of material that was left over from disrupted companion star
    (?) and formed a disk (similar to planet formation in the solar system?)
- ullet since 1995 many planets (generally very massive  $>> M_{
  m Jup}$ ) have been discovered around normal stars






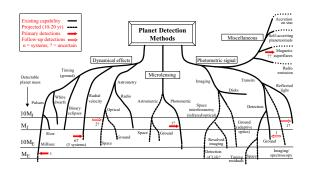
# Detection Techniques for Extrasolar Planets

- *Direct Imaging:* relies on the fact that planets reflect their parent star's light. So far unsuccessful.
- Photometry Planetary Transits. Photometry can be used to detect a change in the brightness of a star, as in the case when a planet transits (passes in from of) its parent star.
- Astrometry: by detecting the wobbling motion of a star in the sky due to the motion of the planet
- Radial velocity: Measure the periodic variation of the velocity of the central star (from the Doppler shifts of spectral lines) caused by the orbiting planets
- Present methods favour detection of massive (gaseous) planets (super-Jupiters) close the central star (→ large radial velocity variations); they are probably completely *unrepresentative* of the majority of planetary systems (which are ubiquitous).

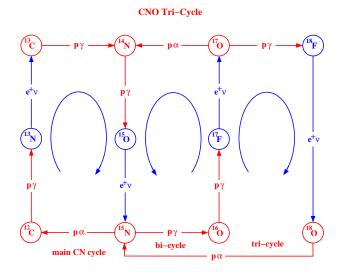




Planet Detection Methods



# C. THE CNO TRI-CYCLE



- • once every  $\sim$  2500 times the reaction  $^{15}N+H$  produces  $^{16}O+\gamma$
- $\rightarrow$  break-out from the main CN cycle
- ightarrow bi-cycle and of equal importance tri-cycle ( $^{17}{
  m O}+{
  m H}$  produces  $^{14}{
  m N}+lpha$  and  $^{18}{
  m F}+\gamma$  in comparable numbers)
- ullet <sup>16</sup>O (another seed element) is added to the main CN cycle
- $ullet equilibration \ timescale \ for \ CN \ cycle: \sim 10^6 \, {
  m yr} \ ({
  m T} \sim 15 imes 10^6 \, {
  m K})$
- ullet equilibration timescale for all cycles:  $\sim 10^{11}\,\mathrm{yr}$   $(\mathrm{T} \sim 15 imes 10^6\,\mathrm{K})$
- $\rightarrow$  CN cycle is usually in equilibrium, CNO cycle may not be

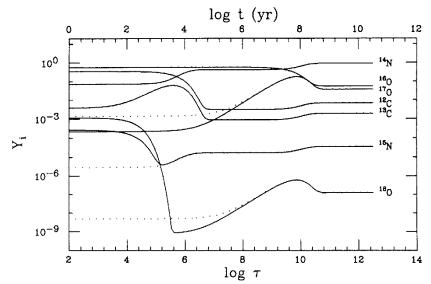


Figure A.4: Same as figure A.3 for  $T = 20 \times 10^6$  K.

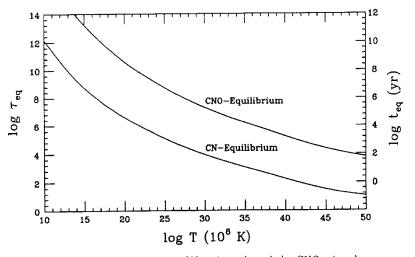
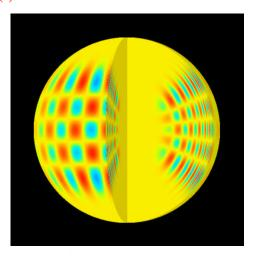
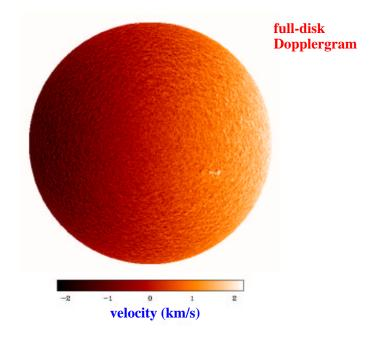


Figure A.8: Equilibration times for the CN main-cycle and the CNO tri-cycle as a function of temperature.

# **HELIOSEISMOLOGY (I)**

acoustic mode in the Sun (p mode n=14, 1-20)





# D. STRUCTURE OF THE SUN (ZG: 10, CO: 11)

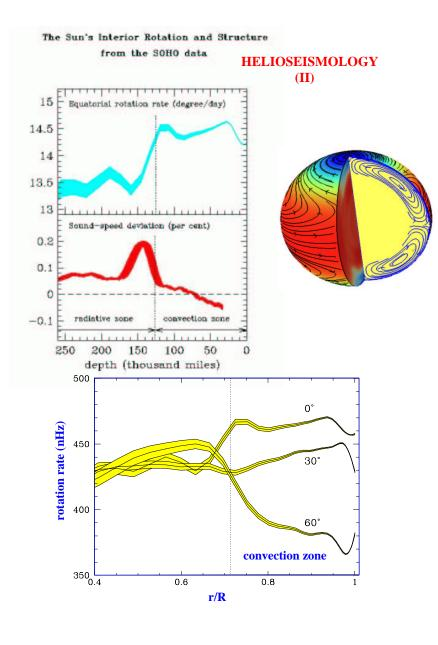
- The Sun is the only star for which we can measure internal properties  $\rightarrow$  test of stellar structure theory
- Composition (heavy elements) from meteorites
- Density, internal rotation from helioseismology
- Central conditions from neutrinos

# HELIOSEISMOLOGY

- The Sun acts as a resonant cavity, oscillating in millions of (acoustic, gravity) modes (like a bell)
- $\rightarrow$  can be used to reconstruct the internal density structure (like earthquakes on Earth)
- oscillation modes are excited by convective eddies
- periods of typical modes: 1.5 min to 20 min
- velocity amplitudes:  $\sim 0.1 \, m/s$
- need to measure *Doppler shifts* in spectral lines relative to their width to an accuracy of  $1:10^6$ 
  - > possible with good spectrometers and long integration times (to average out noise)

## Results

- density structure, sound speed
- $\bullet$  depth of outer convective zone:  $\sim 0.28\,R_{\odot}$
- rotation in the core is slow (almost like a solid-body)
   → the core must have been spun-down with the envelope (efficient core-envelope coupling)



# SOLAR NEUTRINOS (ZG: 5-11, 16-1D, CO: 11.1)

- Neutrinos, generated in solar core, escape from the Sun and carry away  $2-6\,\%$  of the energy released in H-burning reactions
- they can be observed in underground experiments  $\rightarrow$  direct probe of the solar core
- neutrino-emitting reactions (in the pp chains)

$$\begin{array}{cccc} ^{1}H+^{1}H & \rightarrow & ^{2}D+e^{+}+\nu & & E_{\nu}^{max}=0.42\,Mev \\ ^{7}Be+e^{-} & \rightarrow & ^{7}Li+\nu & & E_{\nu}^{max}=0.86\,Mev \\ ^{8}B & \rightarrow & ^{8}Be+e^{+}+\nu & & E_{\nu}^{max}=14.0\,Mev \end{array}$$

• The *Davis experiment* (starting around 1970) has shown that the neutrino flux is about a factor of 3 lower than predicted  $\rightarrow$  the solar neutrino problem


The Homestake experiment (Davis)

- neutrino detector: underground tank filled with 600 tons of Chlorine (C<sub>2</sub> Cl<sub>4</sub>: dry-cleaning fluid)
- some neutrinos react with Cl

$$u_{
m e} + {}^{37}{
m Cl} 
ightarrow \, {}^{37}{
m Ar} + {
m e}^- - 0.81 \, {
m Mev}$$

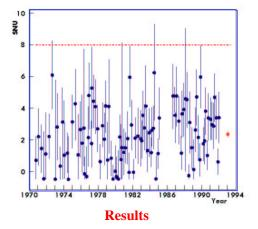
- $\bullet$  rate of absorption  $\sim 3\times 10^{-35}\,\mathrm{s^{-1}}$  per  $^{37}\!\mathrm{Cl}$  atom
- every 2 months each <sup>37</sup>Ar atom is filtered out of the tank (expected number: 54; observed number: 17)
- caveats
  - b difficult experiment, only a tiny number of the neutrinos can be detected
  - be the experiment is only sensitive to the most energetic neutrinos in the <sup>8</sup>B reaction (only minor reaction in the Sun)

# The Davis Neutrino Experiment



# Model Predictions Predicted <sup>37</sup>Cl Rate vs. Time 15 Predicted <sup>37</sup>Cl Rate vs. Time 168 722 766 80 84 88 92 96 92 96 92 96 0

Homestake Mine (with Cl tank)



# Proposed Solutions to the Solar Neutrino Problem

• dozens of solutions have been proposed

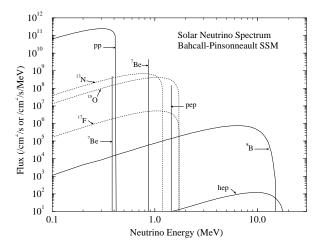
# 1) Astrophysical solutions

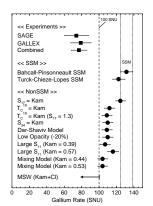
- ho require a reduction in central temperature of about 5 % (standard model:  $15.6 \times 10^6 \, \mathrm{K}$ )
- > can be achieved if the solar core is mixed (due to convection, rotational mixing, etc.)
- b if there are no nuclear reactions in the centre (inert core: e.g. central black hole, iron core, degenerate core)
- b if there are additional energy transport mechanisms (e.g. by WIMPS = weakly interacting particles)
- $\triangleright$  most of these astrophysical solutions also change the density structure in the Sun  $\rightarrow$  can now be ruled out by helioseismology

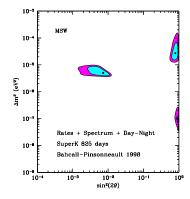
# 2) Nuclear physics

- $\triangleright$  errors in *nuclear cross sections* (cross sections sometimes need to be revised by factors up to  $\sim 100$ )
- b improved experiments have confirmed the nuclear cross sections for the key nuclear reactions

### **Solar Neutrinos**







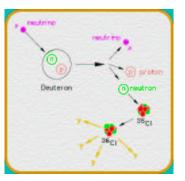
# 3) Particle physics

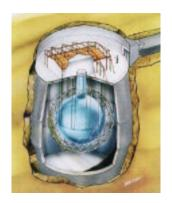
- $\triangleright$  all neutrinos generated in the Sun are *electron neutrinos*
- $\triangleright$  if neutrinos have a *small mass* (actually mass differences), neutrinos may change type on their path between the centre of the Sun and Earth: neutrino oscillations, i.e. change from electron neutrino to  $\mu$  or  $\tau$  neutrinos, and then cannot be detected by the Davis experiment
- > vacuum oscillations: occur in vacuum
- ▷ matter oscillations (MSW [Mikheyev-Smirnov--Wolfenstein] effect): occur only in matter (i.e. as neutrinos pass through the Sun)

# RECENT EXPERIMENTS

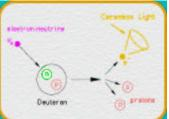
- resolution of the neutrino puzzle requires more sensitive detectors that can also detect neutrinos from the main pp-reaction
- 1) The Kamiokande experiment (also super-Kamiokande)
  - > uses 3000 tons of ultra-pure water (680 tons active medium) for
    - $\nu + e^- \rightarrow \nu + e^-$  (inelastic scattering)
  - $\triangleright$  about six times more likely for  $\nu_{\rm e}$  than  $\nu_{\mu}$  and  $\nu_{\tau}$
  - *⊳ observed flux:* half the predicted flux (energy dependence of neutrino interactions?)

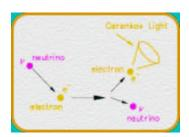
# The Sudbury Neutrino Observatory

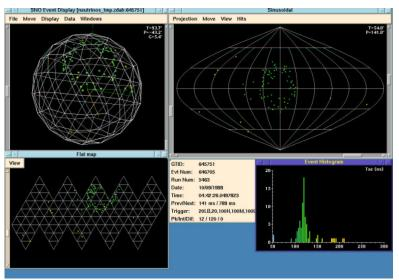




1000 tons of heavy water







# 2) The Gallium experiments (GALLEX, SAGE)

 $\triangleright$  uses Gallium to measure low-energy pp neutrinos directly

$$\nu_{\mathrm{e}} + ^{71}\mathrm{Ga} 
ightarrow ^{71}\mathrm{Ge} + \mathrm{e}^- - 0.23\,\mathrm{Mev}$$

ho results: about  $80 \pm 10$  SNU vs. predicted  $132 \pm 7$  SNU (1 SNU:  $10^{-36}$  interactions per target atom/s)

# 3) The Sudbury Neutrino Observatory (SNO)

- ▷ located in a deep mine (2070 m underground)
- $\triangleright$  1000 tons of pure, heavy water (D<sub>2</sub>O)
- $\triangleright$  in acrylic plastic vessel with 9456 light sensors/photomultiplier tubes
- b detect *Cerenkov radiation* of electrons and photons from weak interactions and neutrino-electron scattering
- > results (June 2001): confirmation of neutrino oscillations (MSW effect)?

# **Star Formation (I)**



**Orion Nebula** 



# E. STAR FORMATION (ZG: 15.3; CO: 12)

# Star-Forming Regions


- a) Massive stars
- born in *OB* associations in warm molecular clouds
- produce brilliant HII regions
- shape their environment
  - ▶ photoionization

  - $\triangleright$  supernovae
  - → induce further (low-mass) star formation?
- b) Low-mass stars
- ullet born in cold, dark molecular clouds (T  $\simeq 10\,\mathrm{K}$ )
- Bok globules
- near massive stars?
- recent: most low-mass stars appear to be born in cluster-like environments
- but: most low-mass stars are not found in clusters  $\rightarrow$  embedded clusters do not survive

*Relationship* between massive and low-mass star formation?

- ▷ massive stars trigger low-mass star formation?
- ▷ massive stars terminate low-mass star formation?

# **Star Formation (II)**



massive star + cluster of low-mas stars

S 106

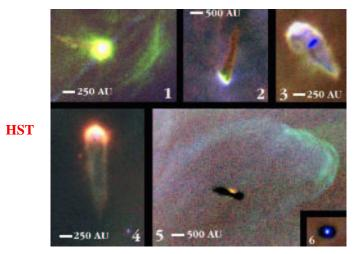


**Bok globules** 

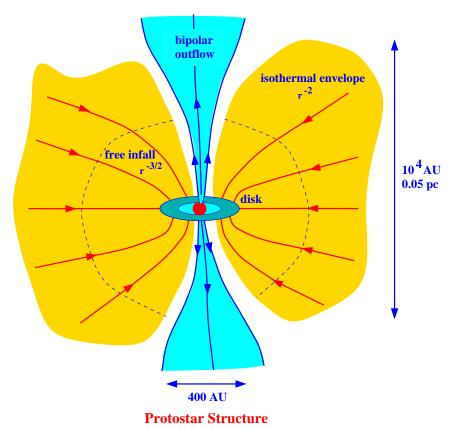


The Trapezium Cluster

(IR)



**Dusty Disks in Orion** (seen as dark silhouettes)

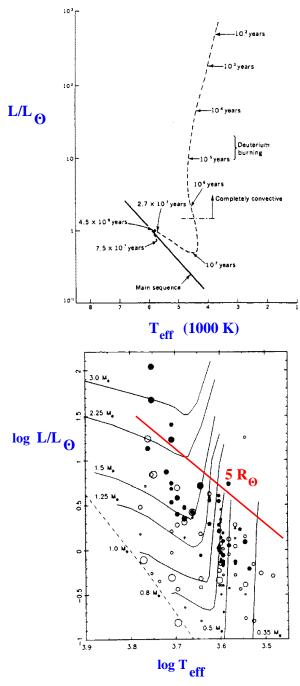


# Stellar Collapse (Low-mass)

- cool, molecular cores  $(H_2)$  collapse when their mass exceeds the Jeans Mass
  - $\begin{array}{l} \triangleright \ no \ thermal \ pressure \ support \ if \\ P_c = \rho/(\mu m_H) kT < GM^2/(4\pi R^4) \\ \\ \triangleright \ or \ M > M_J \simeq 6 \, M_\odot \left(\frac{T}{10 \, K}\right)^{3/2} \left(\frac{n_{H_2}}{10^{10} \, m^{-3}}\right)^{-1/2} \end{array}$
- collapse triggered:
  - ▷ by loss of magnetic support
  - ⊳ by *collision* with other cores
  - $\triangleright$  by compression caused by nearby supernovae
- ullet inside-out isothermal collapse (i.e. efficient radiation of energy) from  $\sim 10^6\,{
  m R}_\odot$  to  $\sim 5\,{
  m R}_\odot$
- $ullet \ t_{
  m dyn} \sim 1/\sqrt{4\,G
  ho} \sim 10^5 10^6\,{
  m yr}$
- collapse *stops* when material becomes *optically thick* and can no longer remain isothermal *(protostar)*
- the angular-momentum problem
  - ▷ each molecular core has a small amount of angular momentum (due to the velocity shear caused by the Galactic rotation)
  - ho characteristic  $\Delta v/\Delta R \sim 0.3 km/s/ly$
  - $\rightarrow$  characteristic, specific angular momentum  $j \sim (\Delta v/\Delta R\,R_{cloud})\,R_{cloud} \sim 3\times 10^{16}\,m^2\,s^{-1}$

  - $\rightarrow$  formation of an accretion disk


# **Pre-Main-Sequence Evolution**



- $\begin{tabular}{l} $ > $ characteristic $ disk $ size from angular-momentum $ \\ conservation $ j = rv_{\perp} = rv_{Kepler} = \sqrt{GMr} $ \end{tabular}$
- $\rightarrow r_{min} = j^2/GM \sim 10^4\,R_\odot \simeq 50 AU$
- Solution: Formation of binary systems and planetary systems which store the angular momentum (Jupiter: 99% of angular momentum in solar system)
  - ightarrow most stars should have planetary systems and/or stellar companions
  - $\rightarrow$  stars are initially rotating rapidly (spin-down for stars like the Sun by magnetic braking)
- inflow/outflow:  $\sim 1/3$  of material accreted is ejected from the accreting protostar  $\rightarrow$  bipolar jets

# Pre-main-sequence evolution

- ullet Old picture: stars are born with  $large\ radii\ (\sim 100\,{
  m R}_\odot)$  and slowly contract to the main sequence
  - ⊳ energy source: gravitational energy
  - $\triangleright$  contraction stops when the central temperature reaches  $10^7\,\mathrm{K}$  and H-burning starts (main sequence)
  - $\triangleright$  note: D already burns at  $T_c \sim 10^6\, K \to temporarily halts contraction$
- ullet Modern picture: stars are born with small radii  $(\sim 5~{
  m R}_{\odot})$  and small masses
  - $\rightarrow$  first appearance in the H-R diagram on the  $\it stel-lar~birthline$  (where accretion timescale is comparable to Kelvin-Helmholtz timescale:  $t_{\dot{M}} \equiv M/\dot{M} \sim t_{KH} = GM^2/(2RL))$
  - $\triangleright$  continued accretion as *embedded protostars/T* Tauri stars until the mass is exhausted or accretion stops because of dynamical interactions with other cores/stars



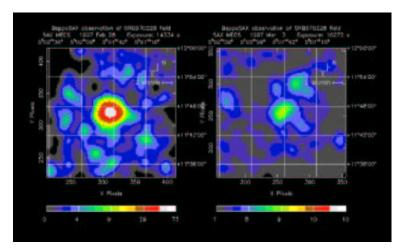
# F. THE TRIPLE-RING NEBULA (Supplementary)

- the material in the nebula was ejected by the  $progenitor \sim 30,000\,\mathrm{yr}$  before the supernova
- ightarrow extremely non-spherical, but approximately axi-symmetric
- $\rightarrow$  signature of rotation?
  - progenitor was a red supergiant in recent past
  - ullet any single star would have to be slowly rotating as a red supergiant even if it was rapidly rotating on the main sequence (because there is no source of angular momentum and the star expands by a factor of  $\sim 100$ )
- ightarrow signature of a binary

# Model

- progenitor was a wide binary that merged 30,000 yr ago
  - ightarrow source of angular momentum ightarrow triple-ring nebula
  - ightarrow mixing + addition of mass ightarrow blue supergiant
  - ightarrow chemical anomalies
- jet-like explosion because of rapidly rotating core?

# **Gamma-Ray Bursts**



Beppo-Sax X-ray detection

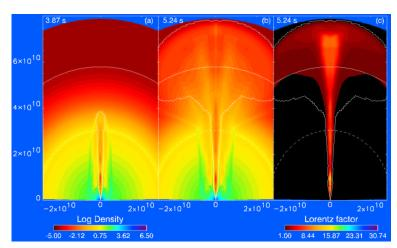


Fig. 1.— Contour maps of the logarithm of the rest—mass density after  $3.87 \, \mathrm{s}$  and  $5.24 \, \mathrm{s}$  (left two panels), and of the Lorentz factor (right panel) after  $5.24 \, \mathrm{s}$ . X and Y axis measure distance in centimeters. Dashed and solid arcs mark the stellar surface and the outer edge of the exponential atmosphere, respectively. The other solid line encloses matter whose radial velocity  $> 0.3 \, \mathrm{c}$ , and whose specific internal energy density  $> 5 \times 10^{19} \, \mathrm{erg} \, \mathrm{g}^{-1}$ .

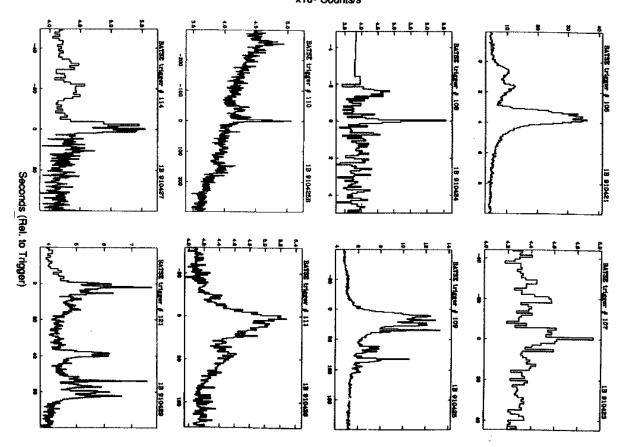
# **Collapsar Model for GRBs**

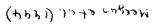
# G. GAMMA-RAY BURSTS (ZG: 16-6; CO: 25.4)

- discovered by U.S. spy satellites (1967; secret till 1973)
- have remained one of the biggest mysteries in astronomy until 1998 (*isotropic* sky distribution; location: solar system, Galactic halo, distant Universe?)
- discovery of afterglows in 1998 (X-ray, optical, etc.) with redshifted absorption lines has resolved the puzzle of the location of GRBs  $\rightarrow$  GRBs are the some of the most energetic events in the Universe
- duration:  $10^{-3}$  to  $10^{3}$  s (large variety of burst shapes)
- bimodal distribution of durations: 0.3 s (short-hard), 20 s (long-soft) (different classes/viewing angles?)
- ullet GRBs are no standard candles! (isotropic) energies range from  $5 imes 10^{44}$  to  $2 imes 10^{47} \, 
  m J$
- highly relativistic outflows (fireballs):  $(\gamma \gtrsim 100,)$  possibly highly collimated/beamed
- GRBs are produced far from the source  $(10^{11}-10^{12} \,\mathrm{m})$ : interaction of outflow with surrounding medium (external or internal shocks)  $\rightarrow$  *fireball model*
- relativistic energy  $\sim 10^{46}-10^{47}\,\mathrm{J}\,\epsilon^{-1}\,\mathrm{f}_{\Omega}$  ( $\epsilon$ : efficiency,  $\mathrm{f}_{\Omega}$ : beaming factor; typical energy  $10^{45}\,\mathrm{J}$ ?)
- ullet event rate/Galaxy:  $\sim 10^{-7}\,\mathrm{yr^{-1}}\,(3 imes10^{45}\,\mathrm{J/\epsilon\,E})$

# Popular Models

- ullet merging compact objects (two NS's, BH+NS) ightarrow can explain short-duration bursts
- hypernova (very energetic supernova associated with formation of a rapidly rotating black hole)
   → jet penetrates stellar envelope → GRB along jet axis (large beaming)





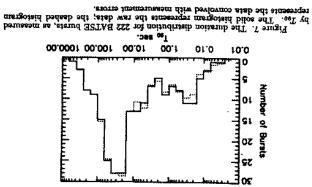


Figure 4. Intensity distribution for BATSE bursts. The measure of intensity is the maximum count rate divided by the threshold count rate.



Figure 9. The distribution of burst spectral indices in the 50 to 300 keV ergy band. The solid line represents the distribution for the peak rate spectrum and the dotted line represents the distribution for the total fluence spectrum

Figure 8. The distribution of the energy of the peak emission per r logarithmic energy interval.

